

INTRODUCTION TO COACHING



GONTEXT



The Introduction to Coaching (ITC) modules were developed to assist new junior cricket and community cricket coaches.

The course includes strategies and resources to help you create fun and engaging learning environments that allows all participants to enjoy the game, develop new skills, meet new friends, and have some success along the way.

Pre-Requisites

None. This is a great place to start if you haven't completed and coach education before.

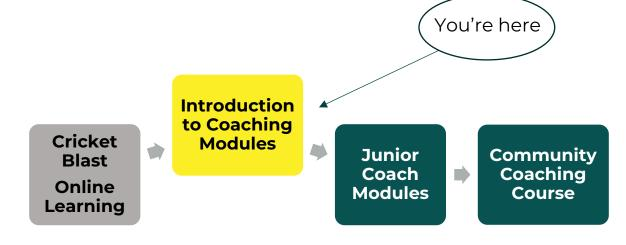
Cost

None. The modules are free for all registered coaches and volunteers.

Journey

This is the second step for coaches working with Blast cricketers or the first step for all other coaches.

These modules form part and are pre-requisites for those going on to complete the Community Coach Accreditation



INTRO TO GOAGHING



Step 1

To begin, <u>click here</u> or visit PlayCricket Coach home page, select **Coach Development** followed by **Courses** on the side menu.





Browse thro

COURSE LISTING

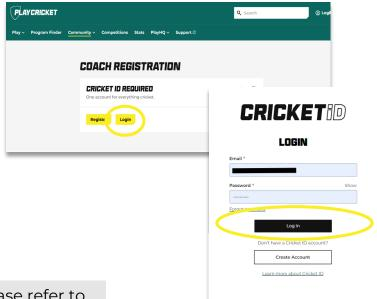
Click on the drop-down menu, select **National**

From the list select **Introduction to Coaching**

Les units	
National	
	-
online - National Advanced Coaching Modules online - National Introduction to Coaching	-

Step 3

Select **Login** and follow the prompts to complete the login process.



If haven't created a Cricket ID, please refer to the help guide **Registering as a Coach**.

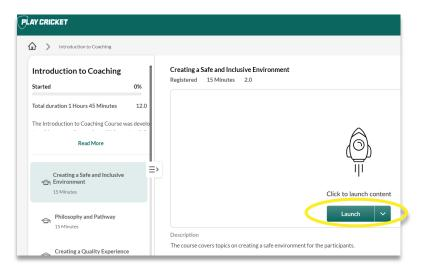
INTRO TO GOAGHING



Step 4

[•] Select **Launch** to access the modules

All modules are self paced. You can log in and out as many times as you need to complete the course.



Step 5

When you've completed all seven modules, you'll receive an email explaining how to access your certificate and your next steps to complete your Community Coach Accreditation.

Introduction to Coaching	1	Creating a	Safe and Inclusive Enviror	nment 🥝	
Completed	100%	Completed	Completed : 14/02/2024	15 Minutes	2.0
Total duration 1 Hours 45 Minutes	12.0				
The Introduction to Coaching Course					
Read More					\square
Creating a Safe and Inclusive Creating a Safe and Inclusive Environment 15 Minutes	=> ¢				
Philosophy and Pathway	e				Your training is completed

INTRO TO GOAGHING



Step 6

To view and print your certificate please complete the following steps:

- 1. Navigate to your profile
- 2. Select 'My Training Record'
- 3. Select 'Completed' to access the completed courses
- Click on the drop-down button and select 'View Certificate' - this will allow you to print it as well.

Introduction to Coaching Completed : 14/02/2024 Status : Completed		View completion.
	CRICKET Disis to certify that	
intro	has successfully completed aduction to Coaching Online Module	9
	By the second se	

Step7

If you haven't done so already, we recommend downloading the **CA Coach App** to your mobile device.

The app houses thousands of resources for coaches, teachers, umpires and parents.

If you'd like to go on to complete the Community Coach Accreditation, your next step is to complete the **Junior Coach modules** on the app.



Need further assistance? Please contact <u>coaching@cricket.com.au</u> or your State/Territory Cricket contact.